


HALF-CELL BIFACIAL MODULE

TYPE: MSMXXXS - D66/Pmh+

POWER OUTPUT 650-670W MAX EFFICIENCY

21.6%



Features



High module conversion efficiency

Module efficiency up to 21.6% achieved through advanced cell technology and manufacturing process



Lower operating temperature

Lower operating temperature and temperature coefficient increases the power output



Macsun Solar current sorting process

Up to 2% power loss caused by current mismatch could be diminished by current sorting technique to maximize system power output



Extended wind and snow load tests

Module certified to withstand extreme wind (2400 Pascal) and snow loads (5400 Pascal) *



Excellent weak light performance

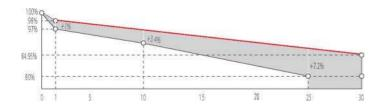
More power output in weak light condition, such as cloudy, morning and sunset



Withstanding harsh environment

Reliable quality leads to a better sustainability even in harsh environment like desert, farm and coastline

Industry-leading Warranty



- First year power degradation: 2%
- Annual degradation: 0.45%
- · Product warranty: 12 years
- · linear warranty: 30 years

Certifications and Standards

CE IEC 61730 IEC 61215 SA 8000 Social Responsibility Standards ISO 9001 Quality Management System ISO 14001 Environment Management System ISO 45001 Occupational Henlth and Safety IEC TS 62941 Guideline for module design qualification and type approval



Please refer to Macsun Solar Standard Module Installation Manual for details.
 Please refer to Macsun Solar Limited Warranty for details.

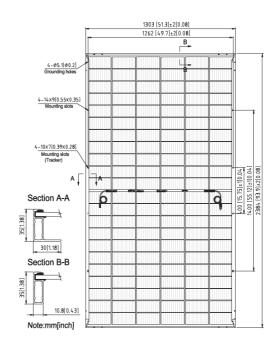


MSMXXXS - D66/Pmh+ 650-670W

Mechanical Characteristics

Solar Cell	Monocrystalline silicon 210 mm	
No. of Cells	132 (6 <i>X</i> 22)	
Dimensions	2384 X 1303 X 35 mm (93.9 X 51.3 X 1.4 inches)	
Weight	39.9 kgs (88.0 lbs.)	
Front \ Back Glass	2.0+2.0 mm (0.079+ 0.079inches) semi-tempered glass	
Output Cables	4.0 mm², (-) 350 mm and (+) 160 mm in length or customized length	
Junction Box	IP68 rated (3 bypass diodes)	
Operating Module Temperature	-40 °C to +85 °C	
Maximum System Voltage	1500 V DC (IEC)	
Maximum Series Fuse Rating	30 A	
Power Tolerance	0/+5 W	
Refer. Bifaciality Factor	$(70 \pm 5)\%$	
Packing Configuration	558 Pieces per container / 40 ' HC	





Electrical Characteristics

Module Type	MSM670S	-D66/Pmh+	MSM6655	S-D66/Pmh+	MSM660S	-D66/Pmh+	MSM655	S-D66/Pmh+	MSM650S-	-D66/Pmh+
Testing Condition	STC	NMOT	STC	NMOT	STC	NMOT	STC	NMOT	STC	NMOT
Maximum Power (Pmax/W)	670	505.5	665	501.7	660	497.9	655	494.1	650	490.3
Optimum Operating Voltage (Vmp/V)	38.45	35.8	38.25	35.7	38.05	35.6	37.85	35.4	37.65	35.2
Optimum Operating Current (Imp/A)	17.43	14.10	17.39	14.07	17.35	13.99	17.31	13.96	17.27	13.92
Open Circuit Voltage (Voc/V)	46.45	43.7	46.25	43.5	46.05	43.4	45.85	43.2	45.65	43.0
Short Circuit Current (Isc/A)	18.43	14.87	18.39	14.84	18.35	14.76	18.31	14.73	18.27	14.70
Module Efficiency (%)	21	.6	21	.4	21.	2	21	.1	20.	9

STC: Irradiance 1000 W/m², module temperature 25 °C, AM=1.5; NIMOT: Irradiance 800 W/m², ambient temperature 20 °C, AM=1.5, wind speed 1 m/s; Tolerance of Pmax is within +/- 3%, ambient temperature 20 °C, AM=1.5, wind speed 1 m/s; Tolerance of Pmax is within +/- 3%, ambient temperature 20 °C, AM=1.5, wind speed 1 m/s; Tolerance of Pmax is within +/- 3%, ambient temperature 20 °C, AM=1.5, wind speed 1 m/s; Tolerance of Pmax is within +/- 3%, ambient temperature 20 °C, AM=1.5, wind speed 1 m/s; Tolerance of Pmax is within +/- 3%, ambient temperature 20 °C, AM=1.5, wind speed 1 m/s; Tolerance of Pmax is within +/- 3%, ambient temperature 20 °C, AM=1.5, wind speed 1 m/s; Tolerance of Pmax is within +/- 3%, ambient temperature 20 °C, AM=1.5, wind speed 1 m/s; Tolerance of Pmax is within +/- 3%, ambient temperature 20 °C, AM=1.5, wind speed 1 m/s; Tolerance of Pmax is within +/- 3%, ambient temperature 20 °C, AM=1.5, wind speed 1 m/s; Tolerance of Pmax is within +/- 3%, ambient temperature 20 °C, AM=1.5, wind speed 1 m/s; Tolerance of Pmax is within +/- 3%, ambient temperature 20 °C, AM=1.5, wind speed 1 m/s; Tolerance of Pmax is within +/- 3%, ambient temperature 20 °C, AM=1.5, wind speed 1 m/s; Tolerance of Pmax is within +/- 3%, ambient temperature 20 °C, AM=1.5, wind speed 1 m/s; Tolerance of Pmax is within +/- 3%, ambient temperature 20 °C, AM=1.5, wind speed 1 m/s; Tolerance of Pmax is within +/- 3%, ambient temperature 20 °C, AM=1.5, wind speed 1 m/s; Tolerance of Pmax is within +/- 3%, ambient temperature 20 °C, AM=1.5, wind speed 1 m/s; Tolerance of Pmax is within +/- 3%, ambient temperature 20 °C, AM=1.5, wind speed 1 m/s; Tolerance of Pmax is within +/- 3%, ambient temperature 20 °C, AM=1.5, wind speed 1 m/s; Tolerance of Pmax is within +/-- 3%, ambient temperature 20 °C, AM=1.5, wind speed 1 m/s; Tolerance of Pmax is within +/-- 3%, ambient temperature 20 °C, AM=1.5, wind speed 1 m/s; Tolerance of Pmax is within +/-- 3%, ambient temperature 20 °C, AM=1.5, wind speed 1 m/s; Tolerance of Pmax is within +/--

Different Rearside Power Gain Reference to 660S Front

Rearside Power Gain	5%	15%	25%
Maximum Power at STC (Pmax)	693. 0	759. 0	825. 0
Optimum Operating Voltage (Vmp/V)	38. 1	38. 1	38. 2
Optimum Operating Current (Imp/A)	18. 22	19. 95	21. 69
Open Circuit Voltage (Voc/V)	46. 1	46. 1	46. 2
Short Circuit Current (Isc/A)	19. 27	21. 10	22. 94
Module Efficiency (%)	22. 3	24. 4	26. 6

Temperature Characteristics

Nominal Module Operating Temperature (NMOT)	42 ± 2 °C		
Temperature Coefficient of Pmax	-0.34%/°C		
Temperature Coefficient of Voc	-0.26%/°C		
Temperature Coefficient of Isc	0.050%/°C		

Graphs Current-Voltage & Power-Voltage (670S)

